August 2023 www.dnr.louisiana.gov/tad

# Louisiana Energy Facts

#### **INSIDE THIS ISSUE:**

Highlights page 1

Louisiana Monthly Natural gas & Casinghead Production page 1

Current Oil & Gas Data page 2

Louisiana Royalty and Severance Tax Revenue by Source page 3

Quick Facts

page 4



Department of Natural Resources Thomas Harris, Secretary

Technology Assessment Division Jason Lanclos, Director Edward O'Brien, Economist

617 North Third Street Baton Rouge, LA 70802

Tel. (225) 342-1270 Fax. (225) 242-1397 Email:

techasmt@la.gov www.dnr.louisiana.gov/tad

## Highlights

West Texas Intermediate (WTI) crude oil spot price is over \$80 per barrel. On July 31, 2023, WTI settled at \$81.80 per barrel. The recent EIA forecasts expects WTI prices to average around the \$80 per barrel for the rest of 2023. Brent crude prices are expected to have a premium as compared to WTI prices, averaging \$86 for the rest of 2023. The EIA has a slight upwards outlook for the end of 2023, with the second half of the year's price rising marginally, but production to increase throughout the rest of

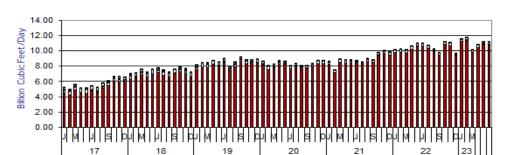
## August 2023

2023 and 2024. Uncertainty dealing with supply from the Middle East and Eastern Europe, and ultimately price, could put upwards pressure on prices in early 2024.

Louisiana Natural Gas & Casinghead Production Excluding Federal OCS (Billion Cubic Feet/Day)

Month	2018	2019	2020	2021	2022		% Cha	inge
						2023	21/22	22/23
January	7.00	8.19	8.65	8.60	10.12	11.53		13.86%
February	7.11	8.48	8.03	7.52	10.17	11.67		14.76%
March	7.56	8.46	8.24	8.85	10.13	10.09		-0.47%
April	7.23	8.70	8.72	8.80	10.59	10.81		2.05%
May	7.63	8.51	8.66	8.77	10.96	11.18		2.01%
June	7.81	8.98	8.06	8.71	10.93	11.15		2.02%
July	7.49	7.92	8.36	8.57	10.70		24.80%	
August	7.26	8.50	8.03	8.98	10.23		13.88%	
September	7.63	9.15	8.06	8.81	9.74		10.56%	
October	7.86	8.85	8.33	9.72	11.19		15.17%	
November	7.68	8.86	8.69	10.01	11.04		10.29%	
December	7.19	8.92	8.72	9.81	9.68		-1.35%	
Year Average	5.74	7.45	7.61	8.93	10.46	11.07 "		





■North South Offshore

#### Current Oil & Gas Data

Louisiana DNR Technology Assessment Division

PRODUCTION	FEB 23	<b>JAN 23</b>	DEC 22	FEB 22
GOM CENTRAL FEDERAL OFFSHORE <sup>F</sup> (OCS)				
Crude Oil & Condensate (MMB)	49	56	53	44
Natural Gas & Casinghead (BCF)	58	66	61	54
THE UNITED STATES TOTAL	50	00	01	34
Crude Oil & Condensate <sup>C</sup> (MMB)	350	388	377	317
Natural Gas & Casinghead <sup>C</sup> (BCF)	2,842	3,141	3,328	2,856
IMPORTS	2,042	3,141	3,320	2,050
U.S. Crude Oil <sup>C</sup> (MMB)	185	195	186	172
U.S. Natural Gas <sup>C</sup> (BCF)	244	275	293	259
BAKER HUGHES RIG COUNTS	244	215	200	200
U.S. Gas <sup>A</sup>	153	155	155	121
U.S. Oil <sup>A</sup>	606	618	625	515
U.S. Offshore <sup>A</sup>	16	16	16	16
U.S. Total <sup>A</sup>	758	773	780	636
PRICES	100	115	100	000
CRUDE OIL (\$/barrel)				
OPEC Average <sup>C</sup> (F.O.B.)	78.29	81.18	84.75	96.80
U.S. Imports Average <sup>C</sup> (F.O.B.)	60.58	62.68	64.87	87.62
U.S. Wellhead Average <sup>C</sup>	74.32	75.71	76.45	91.37
Gulf OCS Wellhead Average <sup>C</sup>	73.62	73.73	78.07	86.55
State Severance Wellhead Average <sup>E</sup>	93.21	77.87	66.89	70.05
NATURAL GAS (\$/MCF)				
U.S. City Gates Average <sup>C</sup>	5.51	7.11	7.68	5.78
U.S. Imports Average <sup>C</sup> (F.O.B.)	5.17	8.49	9.75	5.62
U.S. Spot Market Average <sup>D</sup>	5.30	7.38	15.59	5.05
State Royalty Wellhead Average	2.61	3.79	3.72	4.81
NYMEX Henry Hub End of the Month Settle Gas Price <sup>B</sup> (\$/MMBTU)	3.23	4.90	6.71	6.27

Кеу		Da	ita Sources	
1Estimated2RevisedBCFBillion Cubic FeetBTUBritish Thermal UnitF.O.BFree on Board	Thousand Cubic Feet Million Barrels Not Available Outer Continental Shelf Million British Thermal Units	Not	Oil & Gas Journal Wall Street Journal U. S. Dept. of Energy e: Unless otherwise specifi partment of Natural Resource	LA Dept of Revenue BOEM lata is from the Louisiana

#### Note from the Editors

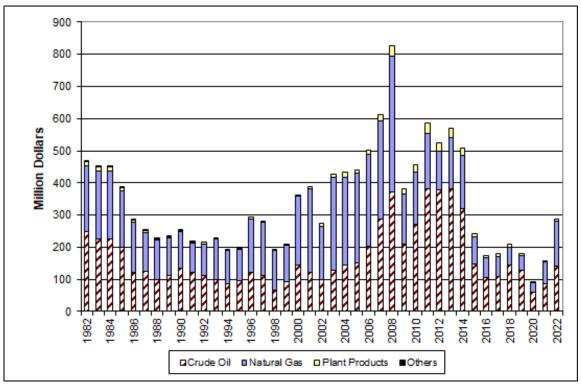
Louisiana Energy Facts is published monthly by the Louisiana Department of Natural Resources, Technology Assessment Division as a public service to individuals interested in Louisiana energy activities. Content includes recent oil, gas and other energy statistics and a brief analysis of current trends.

Louisiana Energy Facts articles provide insight and information on subjects of special interest to our readers, and may announce relevant, forthcoming publications.

These documents are available on the Louisiana Department of Natural Resources, Technology Assessment Division home page: http://www.dnr.louisiana.gov/tad. From the menu, select Newsletters. Our current online holdings include issues dating from 1998 through the present. If the issue you are seeking is unavailable, please contact us.

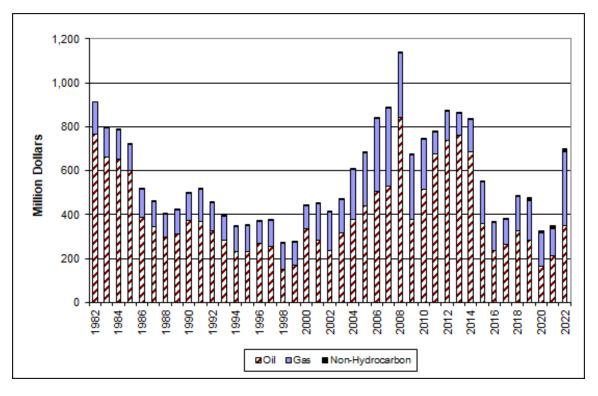
To request notification of when the Louisiana Energy Facts is available online, contact us at techasmt@la.gov with your name, title, company name, email address, and phone number. Please specify that you would like to be added to our email notification database for an electronic subscription.

### Louisiana Energy Facts



#### Louisiana Mineral Royalty Revenue by Source

Louisiana Mineral Severance Tax Revenue by Source



## Louisiana Energy Facts

## Quick Facts

# August 2023

	Louisi	ana DNR	Technology	Assessment Division
	SPOT MARKET PRICES	Jul 23	Jun 23	Jul 22
Department of Natural	Louisiana Natural Gas <sup>D</sup> (\$/MMBTU)	2.54	2.18	8.20
<b>Resources</b> Thomas Harris, Secretary	NYMEX Henry Hub Last Settle Gas Price <sup>B</sup> (\$/MMBTU)	2.55	2.18	3 7.26
-	Louisiana Sweet Crude - St. James <sup>B</sup> (\$/Barrel)	79.01	72.51	1 102.02
Technology Assessment	BAKER HUGHES RIG COUNTS	Jun 23	May 23	3 Jun 22
Division Jason Lanclos, Director	North Louisiana <sup>A</sup>	28	33	3 46
Edward O'Brien,	South Louisiana Inland Waters <sup>A</sup>	1		1 3
Economist	South Louisiana Inland <sup>A</sup>	2	5	5 3
617 North Third Street	Louisiana State Offshore	1	(	0 0
Baton Rouge, LA 70802	Louisiana Federal OCS Offshore	17	19	9 15
Tel. (225) 342-1270 Fax.	Total Louisiana <sup>A</sup> (OCS included)	49	58	
(225) 242-1397 Email:	PRODUCTION (State Jurisdiction Only)	Jun 23	May 23	-
techasmt@la.gov www.dnr.louisiana.gov/tad	Louisiana Crude Oil & Condensate (MMB)	3.0	1 3.5	
	Louisiana Natural Gas & Casinghead (BCF)	334.6		
	DRILLING PERMITS (State Jurisdiction Only)	Jun 23	May 23	3 Jun 22
	Total Louisiana Oil and Gas	43	52	2 78
	Louisiana Wildcats	1	(	0 0
	Louisiana Offshore (Wildcats included)	1	(	) 0

