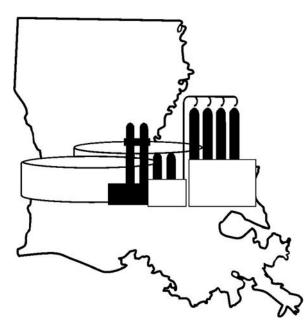
LOUISIANA CRUDE OIL REFINERY SURVEY REPORT Twenty-Fifth Edition 2020

By Edward O'Brien, III

Refining, Alternative Energy & Power Systems Program



LOUISIANA DEPARTMENT OF NATURAL RESOURCES

Thomas Harris Secretary of Natural Resources



Technology Assessment Division

M. Jason Lanclos, Director

Baton Rouge, Louisiana June 2021

Table of Contents

Foreword	1
Overview	3
DNR's Louisiana Refinery	7
Operating Refinery Recent Changes	7
Non-Operating Refinery Recent Changes	11
Refinery's Product Codes	14
Louisiana Refineries Motor Fuels Production	27
Refining Margins	29
U.S. Energy Information Administration Capacity of Louisiana Operable Petroleum Refineries as of January1, 2021 Data	30

Refineries as of January1, 2021 Data	 -	30
Glossary	 	34

<u>Figures</u>

Page

1	Map and Highlights of Louisiana Refineries	2
2	Operating Capacity of Louisiana and U.S. Refineries	4
3	Operating Rates (%), U.S., Texas Gulf Coast, Louisiana Gulf Coast Refineries	9
4	Louisiana Oil Production (Excluding OCS) and Refinery Operable Capacity	12
5	Historical Crude Oil Sources for Louisiana Refineries	16
6	Crude Oil Input Percentages by Source and Refinery	17
7	Historical Louisiana Refineries Motor Fuels Production	27
8	Historical Louisiana Gas Plant Motor Gasoline Production	28
9	Historical Louisiana Motor Gasoline Production vs. Consumption	28

Tables

1	Top 10 U.S. Refineries by Operable Capacity as of January 1, 2021	3
2	Top 10 World Refiners by Crude Capacity as of January 1, 2021	5
3	Louisiana Operating Refineries, Capacity and Throughput Changes from DNR Survey	78
4	Louisiana Operating Refineries, Crude Capacity and Percent Product Slate December 31, 2020 DNR Survey	10
5	Louisiana Operating Refineries Product Slate Percentages	13
6	Crude Oil Input Percentages by Source and Refinery	18
7	Louisiana Operating Refinery Name History (1980 – 2021)	19
8	Louisiana Operating Refinery Mailing Address and Contact Information	20
9	Louisiana Operating Refinery Locations	22
10	Louisiana Operating Not Surveyed by DNR	23
11	Louisiana Non-Operating Refinery Name History (1980 – 2021)	24
12	Louisiana Non-Operating Refinery Mailing Address and Contact Information	26
13	Louisiana Non-Operating Refinery Location and Status Information	26
14	U.S. Energy Information Administration, Capacity of Louisiana Operable Petroleum Refineries as of January 1, 2021	29
15	U.S. Energy Information Administration, Production Capacity of Louisiana Operable Petroleum Refineries as of January 1, 2021	32

Page

Foreword

Since 1989, the Technology Assessment Division of the Louisiana Department of Natural Resources (DNR) has periodically conducted surveys of Louisiana crude oil refineries. The results of the survey were compiled into a report focusing on developments that have occurred since the previous report. The needs of the survey were dismissed as the U.S. Energy Information Administration (EIA) and the DNR Office of Conservation are providing the same information on their online database, while the report is still a useful tool for state officers, state legislators, citizens, and industries representatives. The report includes an overview of the general direction of the industry and updated information on the current status of refinery ownership, mailing addresses, operating status, and key personnel. Tabulated statistical data, charts, and graphs relating to oil production, refinery crude oil sources, refinery margins, capacities, operating rates, and product slate are also presented. Information on both operating and non-operating refineries that are still intact is included.

The operating refining capacities, operating rates, and product slate statistics presented in this report are prepared from data supplied by EIA's Refinery Capacity Report and DNR Refiner Monthly Report (R3 report). The information on the non-operating refineries is obtained from their owners, trustees, or management personnel and is current within a few weeks of publication. The data used to construct the charts and graphs on oil production, refinery margins, and crude oil sources is obtained from DNR's database.

The time period covered by DNR's current report is January 1, 2020– December 31, 2020 and is designed to complement the petroleum statistics published by the Energy Information Administration (EIA).

Louisiana motor fuels production from 2001 to 2020 is shown on Figure 7 (pg. 27), U.S. EIA Louisiana refineries data is shown in Table 14 (pg. 28) and Table 15 (pg. 31).

The principal terms and phrases used in this report are the same as those used in EIA publications. The definitions of these terms can be found on the glossary of this report. The slight difference in meaning between oper*able* and oper*ating*, when used to specify capacity or utilization rate, has caused some confusion. "Operable" refers to the maximum amount of crude oil capacity that a refinery can utilize to process crude oil in its atmospheric stills; "operating" refers to the amount of crude oil capacity actually utilized. See glossary for detailed definitions.

The Department of Natural Resources uses the information in this report to enhance the economic development efforts of the State by:

- Developing information on State and Federal energy policies that affect the oil and gas production and refining industries located in the State;
- Helping crude suppliers locate refining sources and refined petroleum product buyers locate sources of supply;

Assisting new industries desiring to site facilities near refineries; and, Providing information to parties evaluating refineries for possible purchase.



Figure 1: Map and Highlights of Louisiana Refineries

Operating Refineries

- 1 Alon Refining Krotz Spring Inc Krotz Springs
- 2 Calcasieu Refining Co. Lake Charles
- 3 Calumet Lubricants Co Princeton
- 4 Calumet Lubricants Co Cotton Valley
- 5 Calumet Shreveport LLC Shreveport
- 6 Chalmette Refining LLC Chalmette
- 7 Citgo Petroleum Corp Lake Charles
- 8 ExxonMobil Refining & Supply Co Baton Rouge
- 9 Marathon Petroleum Co LLC Garyville
- 11 Equilion Enterprises LLC Convent
 - 13 Phillips 66 Lake Charles
 - 14 Phillips 66 Alliance
 - 15 Placid Refining Co LLC Port Allen

10 Equilion Enterprises LLC - Norco

- 17 Valero Refining Co Meraux
- 18 Valero Refining Co Norco

Non-Operating Refineries

- 19 Pelican Refining Co Lake Charles
- 20 Lazarus Energy Jennings
- 21 Quantum Fuel & Refining Egan
- 22 Lazarus Energy Church Point

Overview

Louisiana is a primary energy producing state with 389 million barrels in crude and lease condensate reserves (2019), ranking it 8th among the states (3nd if the Louisiana portion of the federal outer continental shelf (OCS) is included). Louisiana ranks 9th among the states in crude oil and lease condensate production, with an estimated 36.6 million barrels produced in 2020. The Central Gulf of Mexico OCS territory is the most extensively developed and matured OCS territory in the United States, and over 90% of this area is located adjacent to the Louisiana coastal boundary. The Central Gulf of Mexico OCS territory has produced approximately 90% of the 24 billion barrels of crude oil and condensate produced in the U.S. OCS areas through the end of 2020.

The discovery of these large quantities of crude oil led to the development of the refining and petrochemical industry in Louisiana. Louisiana's refining capacity grew with oil production until about 1970 when Louisiana's oil production peaked and began to decline. Refinery capacity continued to grow by processing more foreign oil and oil from other states as well. Approximately a quarter of refinery input was foreign crude in 2020.

All refineries and refining companies are not created equal. There are small refineries and large ones. Some are quite complex, while others are relatively simple. A number are part of major, integrated oil companies, and some are independent.

Rank	Corporation	Company	State	Site	Capacity
1	Motiva Enterprises LLC	Motiva Enterprises LLC	Texas	Port Arthur	603,000
2	Marathon Petroleum Corp.	Marathon Petroleum Corp.	Texas	Texas City	585,000
3	Marathon Petroleum Corp.	Marathon Petroleum Co.	Louisiana	Garyville	578,000
4	ExxonMobil Corp.	ExxonMobil Refining &	Texas	Baytown	561,000
5	ExxonMobil Corp	ExxonMobil Refining &	Louisiana	Baton Rouge	503,000
6	BP PLC	BP Products North America	Indiana	Whiting	430,000
7	PDV America Inc.	Citgo Petroleum Corp.	Louisiana	Lake Charles	418,000
8	ExxonMobil Corp	ExxonMobil Refining &	Texas	Beaumont	369,000
9	Marathon Petroleum Corp.	Los Angeles Refining Division	California	Carson	363,000
10	Chevron USA Inc.	Chevron USA, Inc.	Mississippi	Pascagoula	350,000

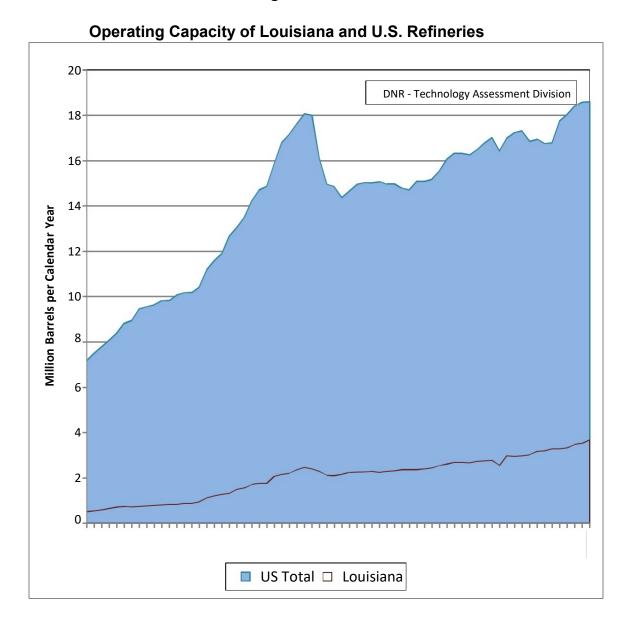
Table 1Top 10 U.S. Refineries* by Operable Capacity
(As of January 1, 2020)

*Only refineries with Atmospheric Crude Oil Distillation Capacity

Source: Energy Information Administration, "Refinery Capacity Report 2020"

*Note: As of the time of the report, the "Refinery Capacity Report 2021" is not available. The report will be updated when available.

Figure 2



Source:	1950 - 1975:	U.S. Bureau of Mines, "Petroleum Refineries in the
		Untied States and Puerto Rico" Annual

- 1976 1981: EIA, "Petroleum Refineries in the United States and U.S. Territories" Annual
- 1982 2004: EIA, "Petroleum Supply Annual, Vol. 1"
- 2005 2019: EIA, "Refinery Capacity Report"
 - 1995: Louisiana data from DNR survey, as of June 30, 1995
 - 1997: Louisiana data from DNR survey, as of June 30, 1997

In addition to refining, integrated oil companies are engaged in all other aspects of the petroleum industry which range from the exploration of crude oil to the marketing of finished petroleum products. Independent refiners, on the other hand, purchase most of their crude oil on the open market rather than producing it. Refiners such as Placid Refining Co. and Calcasieu Refining Co. are examples of independent refiners.

Major oil companies dominate the refining industry, the top 10 U.S. refiners, all of them major integrated oil companies, account for about 75% of the total domestic refinery charge capacity. Most of these have operations in Louisiana, either as wholly owned facilities such as the Baton Rouge ExxonMobil refinery, or as part owners or joint ventures such as Equilion Refineries in Norco and Convent. A list of the top 10 U.S. refineries by operable capacity is shown on Table 1 (pg. 3).

Many refineries are primarily fuels refineries, some are lube stock refineries, and others are petrochemical refineries. West Lake's refinery near Lake Charles is a good example of a petrochemical refinery, where some of its products are raw feed for a chemical plant or refinery (Excel Paralubes).

Besides the level of vertical integration of a refiner and the product mix of a refinery, industry analysts also look at capacity and complexity. A "complexity factor" is assigned to each process unit of a refinery based on its relative construction cost. The atmospheric crude distillation unit is assigned a value of one. For example, the cost of a fluidized catalytic cracker is six times greater than an atmospheric crude distillation unit of the same capacity, so its unit complexity factor is six.

Greater complexity does not necessarily go hand-in-hand with larger capacity. Some of the smaller facilities in Louisiana are the most complex. For example, the smaller lube and wax producing refineries of North Louisiana are quite complex when compared to some very large refineries in the state.

EIA statistics show total U.S. petroleum consumption in 2020 decreased 11.8% to 18.1 million barrels per day (bpd). Finished motor gasoline decreased 13.7% to 8.0 million bpd, jet fuel decreased 38.2% to

1.1 million bpd, distillate fuel oil decreased 8.0% to 3.8 million bpd, and residual fuel oil decreased 21.1% to 0.22 million bpd in 2019.

World Rank	Company	Crude Capacity (bcd)
1	Sinopec Corp	5,909,000
2	China National Petroleum	4,832,000
3	ExxonMobil	3,981,000
4	Saudi Aramco	3,600,000
5	Valero Energy	3,150,000
6	Marathon Petroleum Co. LP	3,067,000
7	PJSC Rosneft Oil Company	2,900,000
8	Petróleos de Venezuela, S.A	2,859,000
9	Royal Dutch Shell	2,564,000
10	Petroleo Brasileiro SA	2,317,000

Table 2Top 10 World Refiners by Crude Capacity

Source: Oil & Gas Journal 2020 Worldwide Refining Survey

¹Excludes partial interest in refineries not wholly owned by the company.

As reported in the Oil & Gas Journal's 2020 Worldwide Refinery Survey, the yearly worldwide refining capacity decreased during 2020. Oil & Gas Journal reported fewer numbers of refineries than the previous survey. The downturn can be attributed to refinery consolidations and shutdowns, as well as the influence of the global pandemic upon demand throughout the world. Table 2 (pg. 5) shows the ranking of the 10 largest refiners in the world according to crude capacity and it excludes partial interest in refineries do not carry the company name. This list differs from one in the previous report; the former ones included partial interest in refineries not wholly owned by the company.



Catalytic cracking technology invented at Exxon Baton Rouge in 1942 helped win WWII. It remains industry standard. Photo courtesy Exxon Public Affair

Louisiana Refinery

The 2020 Louisiana average refinery operating rate was 79.4% with 13.4% idle capacity. Figure 3 (pg. 9) compares Louisiana Gulf Coast, Texas Gulf Coast, and total U.S. refinery operating rates since 1990. The operating capacity for Louisiana refineries in 2020 was 3.16 million barrels per calendar day (bcd), 670,000 bcd or 20.8% lower than 2019. Table 3 (pg. 8) shows the details of operating capacity and throughput changes between DNR's two most recent surveys. Figure 4 (pg. 12) shows the historical Louisiana and U.S. operating capacity since 1950. Table 5 (pg.13) shows the refinery products slate reported to DNR in the R3 report. Motor gasoline accounted for 38.8% of Louisiana refinery production. The percentages are weighted by the refineries' crude capacity, to reflect the contribution made by each refinery. From the 16 refineries that have atmospheric distillation capacity, only 13 of them produced motor gasoline.

Most of Louisiana's refinery products are exported to other states. According to the most recent data published by the Energy Information Administration (EIA), Louisiana itself consumes about 377 million barrels of petroleum products. This represents only 32.2% of the 1,165 million barrels of petroleum products its refineries produce.

Louisiana refineries continue to obtain most of their crude supply from outside the state as oil production within the state continues to decline. Only about 3.6% comes from Louisiana. The outside sources supplying crude to Louisiana refineries are, the federal OCS provided the most at 51.9%, foreign countries are next at 17.7%, and other states at 26.7%. Figure 5 (pg. 16) shows the historical sources of crude oil for Louisiana refineries for the period 1994-2020. Generally, the smaller refineries use a greater percentage of Louisiana crude than the large refineries to satisfy their total requirements. Figure 6 (pg. 17) shows the percentage crude source for each Louisiana refinery for 2020.

Operating Refinery Recent Changes

After failing to find a company to purchase its refinery in Covent, Shell has shut down that refinery, which is capable of refining up to 239,000 barrels a day, or about 7% of all the refined product in Lousiaina. The move was to adhere to their plan by consolidating their international portfolio of refineries by 2025 and to get to net zero by 2050.

In December, it was announced that ExxonMobil will invest several hundred million dollars to upgrade the Baton Rouge refinery, giving it flexibility on the type of oil that can be refined at the plant, one of the nation's largest.

Operations were suspended at Phillips 66 Lake Charles refinery from August to October, 2020, due to Hurricanes Laura and Delta, halting refining of 249,000 barrels a day.

Marathon Petroleum Company LP in Garyville will be investing \$26.6 million into a polypropylene splitter tower project.

PBF Energy in Chalmette has slated \$503.2 million for a project to restart an idle refinery coker and make related regulatory improvements which will make the189,000 barrel-per-day capacity refinery more efficient.

The identity and location of each of operating refineries and non- operating refineries are shown on the map in Figure 1 (pg. 2). The surveyed operating refineries name histories are listed in Table 7 (pg. 19), mailing addresses and contacts are listed in Table 8 (pg. 20), and physical locations are listed in Table 9 (pg. 22). The not surveyed operating refineries name, contact information, location and products are listed in Table 10 (pg. 23).

Non-Operating Refinery Recent Changes

During this period there were no changes to non-operating refinery status. The identity and location of each of the non-operating refineries is shown on the map in Figure 1 (pg. 2). Name histories are listed in Table 11 (pg. 24), and mailing addresses and contacts are listed in Table 12 (pg. 26). Physical locations, last known crude capacity, date last operated and present status are described in Table 13 (pg. 26).

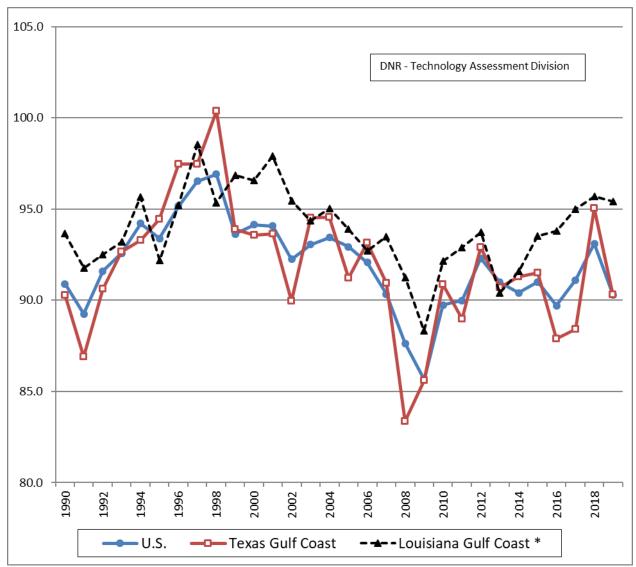
Table 3Louisiana Operating Refineries 1Capacity and Throughput Changes from DNR Survey

Refinery	Operating capacity as of 12/31/2020 (bcd)	Capacity Change From 2019 to 2020 (bcd)	Throughput 1/1/2020 - 12/31/2020 (Barrels)	Throughput Change From 2019 to 2020 (Barrels)	Capacity Change (%)	Throughput Change (%)
ALON REF KROTZ SPRINGS-KROTZ SGS REFY	80,000	1,150	22,818,290	-5,222,972	-18.6%	1.9%
CALCASIEU REFINING CO - CALCASIEU REFY	135,000	39,500	25,218,230	-21,098,348	-45.6%	57.9%
CALUMET LUBRICANTS CO-COTTON VALLEY REFY	13,020	-280	3,158,322	-221,458	-6.6%	-2.1%
CALUMET PRINCETON REFIN - PRINCETON REFY	8,300	78	3,625,390	-394,003	-9.8%	0.9%
CALUMET SHREVEPORT REFINING-SHREV REFY	57,000	0	663,882	114338	20.8%	0.0%
CHALMETTE REFINING LLC - CHALMETTE REFY	190,000	2,850	55,619,057	-15,135,849	-21.4%	1.5%
CITGO PETRO CORPLAKE CHARLES REFY	418,000	0	101,252,740	-48,241,083	-32.3%	0.0%
EQUILON ENTERPRISES LLC - NORCO REFINERY	230,611	1,611	80,309,573	-7,504,243	-8.5%	0.7%
EQUILON ENTERPRISES LLC-CONVENT REFINERY		-239,000	60,145,118	-31,303,582	-34.2%	-100.0%
EXXONMOBIL FUELS & LUBRS-BATON ROUGE RFY	520,000	17,000	237,021,740	-35,504,897	-13.0%	3.4%
MARATHON PETR CO LP - GARYVILLE REFINERY	578,000	0	248,465,936	-25,859,473	-9.4%	0.0%
PHILLIPS 66 COMPANY - LAKE CHARLES REF	264,000	15,000	84,922,596	-30,072,400	-26.2%	3.3%
PHILLIPS 66 COMPANY-ALLIANCE REFINERY	255,600	0	51,317,929	-43,669,119	-46.0%	2.7%
PLACID REFINING CO - PORT ALLEN REFY	75,000	-7,000	39,868,168	-2,085,695	-5.0%	-8.5%
VALERO REF'G N.OVALERO ST CHARLES RFY	125000	-90000	76,776,279	-15,520,364	-16.8%	46.2%
VALERO REFINING MERAUX LLC- MERAUX REFY	215,000	0	39,732,998	-10,840,922	-21.4%	0.0%
Total	3,164,531	-259,091	1,130,916,248	-292,560,070	-20.6%	7.9%

¹Louisiana operating refineries with no atmospheric distillation capacity were not surveyed by DNR and not included in this table.

These facilities are listed in Table 10.

Figure 3 Operating Rates (%) U.S., Texas Gulf Coast, Louisiana Gulf Coast Refineries



* Louisiana Gulf Coast includes the parishes of Vernon, Rapides, Avoyelles, Pointe Coupee, West Feliciana, East Feliciana, Saint Helena, Tangipahoa, Washington, and all parishes south thereof, Mississippi counties of Pearl River, Stone, George, Hancock, Harrison, and Jackson, and Alabama counties of Mobile and Baldwin.

Source: EIA, "Petroleum Supply Annual, Volume 1"

Table 4

Louisiana Operating Refineries Crude Capacity ¹ Data as of December 31, 2020 DNR Survey

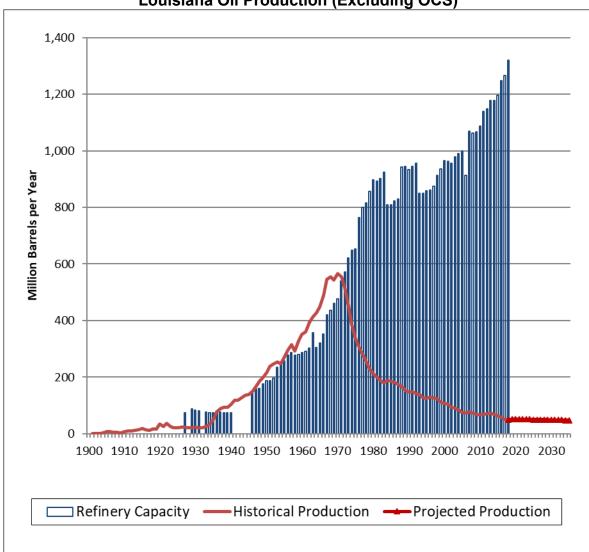
Data in this table may differ from data reported elsewhere for a different time period.

Refinery	DNR FAC Code	Operating capacity as of 12/31/2020 (bcd)	Operating rate (%)	Idle capacity (bcd)	Operable rate (%)	Throughput 1/1/2020- 12/31/2020 (Barrels)
ALON REF KROTZ SPRINGS-KROTZ SGS REFY	HLL	80,000	81.4%	80,000	0.0%	22,818,290
CALCASIEU REFINING CO - CALCASIEU REFY	CLC	135,000	54.4%	135,500	0.0%	25,218,230
CALUMET LUBRICANTS CO-COTTON VALLEY REFY	СТТ	13,020	93.4%	0	93.4%	3,158,322
CALUMET PRINCETON REFIN - PRINCETON REFY	CLM	8,300	90.2%	0	90.2%	3,625,390
CALUMET SHREVEPORT REFINING-SHREV REFY	ATL	57,000	98.8%	0	98.8%	663,882
CHALMETTE REFINING LLC - CHALMETTE REFY	TNN	190,000	78.6%	0	78.6%	55,619,057
CITGO PETRO CORPLAKE CHARLES REFY	CTS	418,000	67.7%	0	67.7%	101,252,740
EQUILON ENTERPRISES LLC - NORCO REFINERY	TXC	230,611	91.5%	0	91.5%	80,309,573
EQUILON ENTERPRISES LLC-CONVENT REFINERY	SHL	0	65.8%	239,000	0.0%	60,145,118
EXXONMOBIL FUELS & LUBRS-BATON ROUGE RFY	EXX	520,000	87.0%	0	87.0%	237,021,740
MARATHON PETR CO LP - GARYVILLE REFINERY	MRT	578,000	90.6%	0	90.6%	248,465,936
PHILLIPS 66 COMPANY - LAKE CHARLES REF	CNB	264,000	73.8%	0	73.8%	84,922,596
PHILLIPS 66 COMPANY-ALLIANCE REFINERY	STN	255,600	54.0%	0	54.0%	51,317,929
PLACID REFINING CO - PORT ALLEN REFY	PLC	75,000	95.0%	0	95.0%	39,868,168
VALERO REF'G N.OVALERO ST CHARLES RFY	GDH	125000	83.2%	0	83.2%	76,776,279
VALERO REFINING MERAUX LLC- MERAUX REFY	MRP	215,000	78.6%	0	78.6%	39,732,998
Total		3,164,531	79.4%	0	79.4%	1,130,916,248

¹Louisiana operating refineries with no atmospheric distillation capacity were not surveyed by DNR and not included in

this table. These facilities are listed in table 10.





Louisiana Oil Production (Excluding OCS)

Source: Oil historical and projected production data from DNR Technology Assessment Division; and refinery capacity data

from DNR database and EIA, "Petroleum Supply Annual, Vol. 1"

Table 5Louisiana Operating RefineriesProduct Slate Percentages2020 DNR's R3 Report

Refinery	110	140	210	220	230	290	320	340	350	390 4	110 4	190 S	510	520	590 (510
ALON REF KROTZ SPRINGS-KROTZ SGS REFY	0.1%	13.3%	0.0%	31.7%	26.7%	0.0%	13.0%	15.2%	0.0%	0.0%	0.0%	0.0%	0.0%	0.0%	0.0%	0.0%
CALCASIEU REFINING CO - CALCASIEU REFY	0.0%	0.0%	0.0%	0.0%	30.7%	0.0%	17.7%	24.7%	0.0%	0.0%	0.0%	0.0%	0.0%	0.0%	25.9%	1.0%
CALUMET LUBRICANTS CO-COTTON VALLEY REFY	0.0%	0.0%	0.0%	0.0%	75.5%	0.0%	0.0%	0.0%	0.0%	0.0%	0.0%	0.0%	0.0%	0.0%	24.5%	0.0%
CALUMET PRINCETON REFIN - PRINCETON REFY	0.0%	41.0%	0.0%	0.0%	0.0%	0.0%	0.0%	0.0%	0.0%	12.5%	36.2%	0.0%	10.3%	0.0%	0.0%	0.0%
CALUMET SHREVEPORT REFINING-SHREV REFY	0.0%	40.8%	0.0%	25.7%	0.0%	3.7%	0.0%	12.1%	0.0%	0.4%	14.9%	0.0%	0.0%	0.0%	0.0%	6.5%
CHALMETTE REFINING LLC - CHALMETTE REFY	0.0%	0.0%	0.0%	37.3%	13.5%	0.0%	0.0%	24.2%	0.0%	5.8%	0.0%	2.3%	0.0%	5.6%	8.0%	3.2%
CITGO PETRO CORPLAKE CHARLES REFY	0.0%	0.0%	0.0%	48.0%	5.5%	8.2%	0.0%	0.0%	0.0%	28.5%	0.0%	0.6%	0.0%	3.7%	0.9%	4.4%
EQUILON ENTERPRISES LLC - NORCO REFINERY	0.0%	1.7%	0.0%	63.7%	0.0%	5.4%	0.0%	25.7%	0.0%	0.0%	0.0%	0.0%	0.0%	1.8%	1.7%	0.0%
EQUILON ENTERPRISES LLC-CONVENT REFINERY	0.0%	1.6%	0.0%	50.1%	0.0%	4.7%	0.0%	28.1%	1.5%	13.4%	0.0%	0.0%	0.0%	0.0%	0.5%	0.0%
EXXONMOBIL FUELS & LUBRS-BATON ROUGE RFY	0.0%	4.1%	0.1%	33.1%	23.2%	4.6%	0.0%	21.6%	0.3%	0.6%	2.4%	1.3%	0.0%	3.5%	2.8%	2.3%
MARATHON PETR CO LP - GARYVILLE REFINERY	0.0%	1.1%	0.0%	44.7%	2.9%	0.0%	0.0%	38.7%	0.0%	0.0%	0.0%	0.5%	2.5%	4.0%	0.5%	5.1%
PHILLIPS 66 COMPANY - LAKE CHARLES REF	0.0%	3.4%	0.0%	34.7%	2.0%	11.0%	0.1%	20.7%	0.0%	3.0%	0.0%	11.6%	0.0%	5.0%	4.4%	4.1%
PHILLIPS 66 COMPANY-ALLIANCE REFINERY	0.0%	25.8%	0.0%	32.3%	0.0%	9.9%	0.0%	25.7%	0.0%	0.0%	0.0%	0.0%	0.0%	2.2%	0.0%	4.2%
PLACID REFINING CO - PORT ALLEN REFY	0.0%	0.1%	0.0%	54.7%	0.0%	8.2%	0.0%	19.3%	0.2%	0.0%	0.0%	7.2%	2.7%	0.0%	6.1%	1.5%
SHELL CHEMICAL LP- NORCO REFINERY	0.0%	99.6%	0.0%	0.0%	0.0%	0.0%	0.0%	0.0%	0.0%	0.0%	0.0%	0.0%	0.0%	0.0%	0.4%	0.0%
VALERO REF'G N.OVALERO ST CHARLES RFY	0.0%	0.0%	0.0%	30.6%	2.3%	0.0%	0.0%	48.2%	0.0%	0.0%	0.0%	7.1%	0.0%	9.6%	0.0%	2.3%
VALERO REFINING MERAUX LLC- MERAUX REFY	0.0%	0.0%	0.0%	31.1%	3.9%	0.0%	5.8%	32.3%	0.0%	0.0%	0.0%	25.4%	0.0%	0.0%	0.3%	1.2%

Source: DNR Database - Refiner's Monthly Report, R-3 Report

Refinery's Product Codes (Used in Table 5)

Product Code 110

This includes (a) crude oil from the well, these hydrocarbons existed in liquid phase in underground reservoirs and remain liquid in atmospheric conditions; (b) condensate, natural gasliquids recovered from gaswell gas; and (c) raw make a conglomerate of liquid hydrocarbons which has been through a recovery process only.

Product Code 140

Other unfinished oils that were not be included in product code 110, but require further processing to become marketable.

Product Code 210

Aviation gasoline a special grades of gasoline for use in aviation reciprocating engines Include all refinery products within the gasoline range that are to be marketed straight or in blends asaviation gasoline.

Product Code 220 (included Product Code 330 volume)

This includes (a) motor gasoline (P.C. 220) a mixtures of relatively volatile hydrocarbons which have been blended to form a fuel suitable for use in spark ignition engines such as leaded motor gasoline, unleaded motor gasoline, and all refinery products to be marketed as motor gasoline without further processing such as gasohol; and (b) casinghead gasoline (P.C. 330) which are recovered from the "wet gas" which accompanies crude oil from the well or from "wet" natural gas which contains an appreciable amount of heavier hydrocarbons of which LP gases and gasoline are composed.

Product Code 230 (included Product Code 310 volume)

Jet fuel this includes (a) Naphtha type jet fuel (P.C. 230), a fuel in the heavy naphtha boiling range, used for turbojet and turboprop aircraft engines, primarily by the military; (b) Kerosene type jet fuel (P.C. 310) a quality kerosene used primarily as fuel for commercial turbojet and turboprop aircraft engines.

Product Code 290

Other light distillates are all light distillate products which do not qualify as aviation gasoline, motor gasoline or naphtha type jet fuel.

Product Code 320

Kerosene a petroleum distillate which is cleans burning and suitable as an illuminant when burned in wick lamps. Include grades of kerosene called range oil having properties similar to No. 1 fuel oil.

Product Code 340

Diesel fuel is distillate oils and diesel oils with a distillation range from 10 percent point at 400 degrees Fahrenheit to 90 percent point at 640 degrees Fahrenheit. Include No. 1 and No. 2 heating oil, No. 1-D and No. 2-D diesel fuel, marine and military diesel fuels

Product Code 350

Number 4 Fuel Oil is fuel oil blend for commercial burner installations not equipped with pre-heating facilities.

Product Code 390

Include all middle distillate products which do not qualify as kerosene, kerosene type jet fuel, casinghead gasoline, diesel fuel or number 4 fuel oil.

Product Code 410

Include all grades of lubricating oils from spindle oil to cylinder oil and those used in greases, and all marketable waxes should also be included whether crude scaled or refined.

Product Code 490

Include all heavy distillate products which are not lubricants or waxes.

Product Code 510

Asphalt is a mix of finished asphalt products such as cements, fluxes, the asphalt content of emulsions (exclusive of water) and petroleum distillates blended with asphalt to make cutback asphalts.

Product Code 520

Petroleum coke is a solid residue, the final product of the condensation process in cracking, consisting mainly of highly polycyclic aromatic hydro-carbons very poor in hydrogen. Include both marketable and catalyst.

Product Code 590

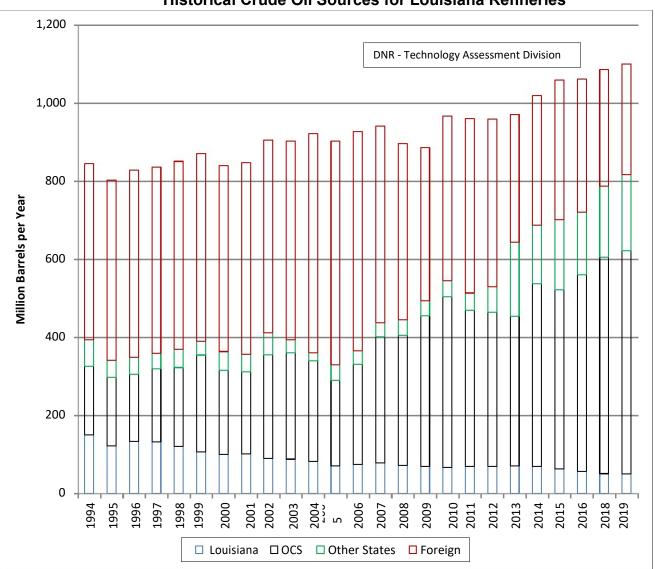
Include all refinery residue products which do not qualify as asphalt or petroleum coke.

Product Code 610

Any form or mixture of gas produced in refineries by distillation, cracking, reforming and other processes. Include still gas used for petrochemical feedstock and other uses sometimes called still gas.

In some cases the % of Total Product Slate in Table 5 did not add up to 100. We did not change any of the numbers reported, but normalized the figures to derive the weighted totals for each product. The above product code is similar to the one used in the Refiner's Monthly Report (R3).

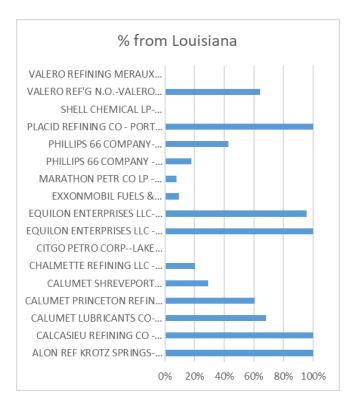
Figure 5

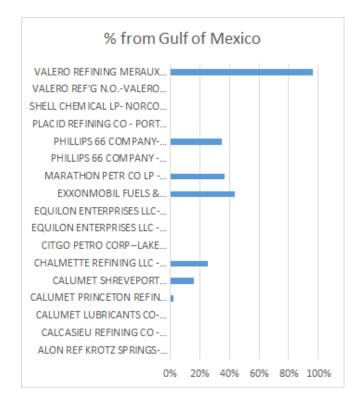


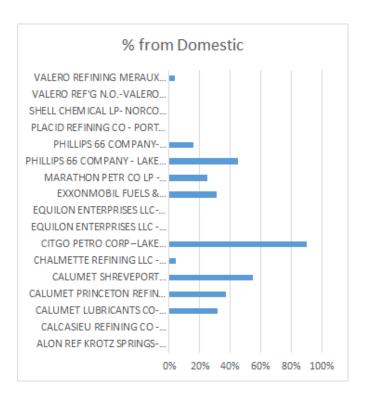
Historical Crude Oil Sources for Louisiana Refineries

Source: DNR Database, from Refiner's Monthly Report (R-3 Report)

Figure 6 Crude Oil Input Percentages by Source and Refinery 2019 DNR's R3 Report







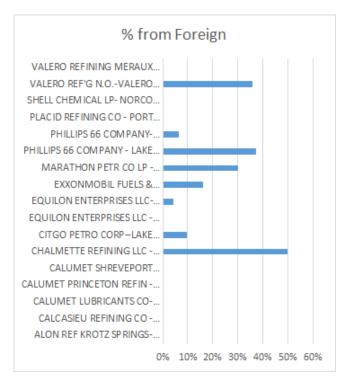


Table 6 (Data for Figure 6)Crude Oil Input Percentages by Source and Refinery

Based on 2020 DNR's R3 Report

Refinery	Louisiana	Federal OCS	Other Stat	Foreign
ALON REF KROTZ SPRINGS-KROTZ SGS REFY	100.0%	0.0%	0.0%	0.0%
CALCASIEU REFINING CO - CALCASIEU REFY	100.0%	0.0%	0.0%	0.0%
CALUMET LUBRICANTS CO-COTTON VALLEY REFY	68.2%	0.0%	31.8%	0.0%
CALUMET PRINCETON REFIN - PRINCETON REFY	60.5%	2.2%	37.4%	0.0%
CALUMET SHREVEPORT REFINING-SHREV REFY	29.2%	16.2%	54.6%	0.0%
CHALMETTE REFINING LLC - CHALMETTE REFY	20.2%	25.6%	4.3%	50.0%
CITGO PETRO CORPLAKE CHARLES REFY	0.0%	0.0%	90.2%	9.8%
EQUILON ENTERPRISES LLC - NORCO REFINERY	100.0%	0.0%	0.0%	0.0%
EQUILON ENTERPRISES LLC-CONVENT REFINERY	95.6%	0.0%	0.0%	4.4%
EXXONMOBIL FUELS & LUBRS-BATON ROUGE RFY	9.5%	43.4%	31.1%	16.0%
MARATHON PETR CO LP - GARYVILLE REFINERY	7.7%	36.9%	25.0%	30.3%
PHILLIPS 66 COMPANY - LAKE CHARLES REF	17.7%	0.0%	44.9%	37.3%
PHILLIPS 66 COMPANY-ALLIANCE REFINERY	42.6%	34.9%	16.1%	6.4%
PLACID REFINING CO - PORT ALLEN REFY	100.0%	0.0%	0.0%	0.0%
VALERO REF'G N.OVALERO ST CHARLES RFY	64.1%	0.0%	0.0%	35.9%
VALERO REFINING MERAUX LLC- MERAUX REFY	0.0%	96.2%	3.8%	0.0%

Source: DNR Database, from Refiner's Monthly Report, Form R-3

Table 7Louisiana Operating Refinery Name History (1980-2019)

Refinery Name	Date	FAC/Conservation Code & Location	Refinery Name	Date	FAC/Conservation
ExxonMobil Refinery and Supply Co	1999-	EXX / 9140	Alon Refining Krotz Springs Inc	2008-	HLL / 9151
Exxon Co USA	1980-99	Baton Rouge	Valero Refining Co	1997-07	Krotz Springs
			Basis Petroleum Inc	1996-96	
Phillips 66	2013-	STN / 9148	Phibro Energy USA Inc	1993-95	
ConocoPhillips	2003-12	Belle Chasse	Phibro Refining Inc	1992-92	
Philips Petroleum Co	2000-02		Hill Petroleum Co	1980-91	
B.P. Amoco PLC	1999-00				
B.P. Oil Corp	1989-98		Calcasieu Refining Co	1985-	CLC / 9118
Standard Oil Co	1986-88		CPI Oil & Refining Inc	1982-84	Lake Charles
Gulf Refining & Marketing Co	1985-85		Calcasieu Refining Ltd	1980-81	
Gulf Oil Corp	1981-84				
Gulf Oil Co US	1979-80		Citgo Petroleum Corp	1984-	CTS / 9126
			Cities Service Co	1980-83	Lake Charles
Chalmette Refining LLC	1998 -	TNN / 9174			
Mobil Oil Corp	1989-98	Chalmette	Phillips 66	2013-	CNB / 9129
Tenneco Oil Co	1980-88		ConocoPhillips	2003-12	Lake Charles
			Conoco Inc	1982-02	
Equilion Enterprises LLC	2018-	TXC / 9180	Conoco	1980-81	
			Continental Oil Co	1979	
Motiva Enterprises LLC	1998-17 1989-98	Convent			
Star Enterprises			Valero Refining Meraux	2011-	MRP / 9161
Texaco Refining & Marketing	1985-88		Murphy Oil USA Inc	1984-11	Meraux
Texaco Inc	1980-84		Murphy Oil Corp	1980-83	
	1000	077 / 0450			
Calumet Lubricants Co LP	1996-	CTT / 9156 Cotton Valley		2010	SHL / 9163
Kerr-McGee Refining Corp	1985-95		Equilion Enterprises LLC	2018-	SHL / 9163
Kerr-McGee Corp	1983-84		Motiva Enterprises LLC	1998-17	Norco
Cotton Valley Solvents Co	1980-82		Shell Oil Co	1980-98	
Marathon Petroleum Co LLC	2005-	MRT / 9159	Calumet Lubricants Co LP	1991-	CLM / 9117
Marathon Ashland Petroleum LLC	1998-04	Garyville	Calumet Refining Co	1980-90	Princeton
Marathon Oil Co	1992-98				
Marathon Petroleum Co	1985-91		Placid Refining Co	1980-	PLC / 9165
Marathon Oil Co	1980-84				Port Allen
/alero Refining Co	2004-	GDH / 9144	Calumet Shreveport LLC	2005-	ATL / 9104
Drion Refining Corp	1999-03	Norco	Calumet Lubricants Co LP	2000-04	Shreveport
TransAmerican Refining Co	1992-98		Pennzoil-Quaker State Corp	1999-00	
TransAmerica Refining Co	1988-91		Pennzoil Producing Co	1992-98	
GHR Energy Corp	1982-87		Pennzoil Products Co	1986-91	
Good Hope Refineries Inc	1981-81		Pennzoil Co	1985-85	
Good Hope Industries Inc	1980-80		Atlas Processing Co	1980-84	

Source: DNR Database - Refiner's Monthly Report, R-3 Report

Table 8Louisiana Operating Refinery Mailing Address and Contact Information

Company Name	Mailing Address	Contacts	Telephone
Alon Refining Krotz Springs Inc	PO Box 453	Randy W. Krantz	(337) 566 0172
9151	Krotz Springs, LA 70750 0453	Paul Eisman - President & CEO	(337) 566 0114
		Shai Even - Senior VP & CEO	
Calcasieu Refining Co	4359 W. Tank Farm Rd.	Don Johnson	(337) 480 6609
9118	Lake Charles, LA 70605	Russ Willmon - President	(337) 480 6637
		Dennis Lawson - Controller	
Calumet Lubricants Co LP	PO Box 97	Lance Rainwater	(318) 832 4323
9156	Cotton Valley, LA 71018	Jennifer Straumns - President	(318) 832 4236
		Timothy Barnhart - Executive VP	
Calumet Lubricants Co LP	10234 La Hwy. 157	Jerry Arnold - VP Refining	(318) 949 2421
9117	Princeton, LA 71067-9172	Jennifer Straumns - President	
		Tim Go - CEO	
Calumet Shreveport LLC	PO Box 3099	Laura Ellis	(318) 632 4264
9104	Shreveport, LA 71133	F. William Grube - President	(318) 632 4063
		Kevin Farley - Plant Manager	
Chalmette Refining LLC	PO Box 1007	Lisa D. Schell	(504) 281 1377
9174	Chalmette, LA 70044	Jerry Forstell - Refinery Manager	(504) 281 6266
		Marcys R. Valenciano - Process MGR	
Citgo Petroleum Corp	PO Box 1562	Melinda Sharp	(337) 708 7217
9126	Lake Charles, LA 70602-1562	Tomeu Vadell - VP and GM	(337) 708 6357
		Adell Jenkins - LC Mger FS	
Excel Paralubes	2800 Old Spanish Trail	Megan Hartman	(337) 491 4443
	Westlake, LA 70669		
ExxonMobil Refining and Supply Co	PO Box 551	Brian Blakemore	(225) 977 7136
9140	Baton Rouge, LA 70821-0551	James D Glenen - Proc. Div. Manager	(225) 977 8888
		Steven Blume - Refinery Manager	
Marathon Petroleum Co LLC	PO Box AC	Tracy	(985) 535 2241
9159	Garyville, LA 70051	Calvin T. Case - Division Manager	
Source: DNR Database - Org. Mail Ad	dress List & Contacts / Officers Searc	h	

Table 8 (Continued)Louisiana Operating Refinery Mailing Address and Contact Information

Company Name	Mailing Address	Contacts	Telephone
Equilion Enterprises	PO Box 37	Oliver Boyd	(225) 562 6747
LLC 9180	Convent, LA 70723	Daniel R. Romasco - President & CEO	
		Gerrit J. Smitskamp - Chief Financial Off.	
Equilion Enterprises	PO Box 10	Brett Woltjen - General Manager	(504) 465 7222
LLC 9163	Norco, LA 70079-0630	Joe Gilbert - Engineering Manager	(504) 465 7873
		Dai V. Nguyen - Production Manager	
Phillips 66	PO Box 176	Michelle Tusa	(504) 656 3746
9148	Bell Chasse, LA 70037-0176	Jay D. Churchill - VP Regional Refining	(504) 656 3647
		Greg C. Garland - Chairman & CEO	
Phillips 66	PO Box 37	Grant Jones	(337) 491 4913
9129	Westlake, LA 70669	Greg C. Garland - Chairman & CEO	
		Steve G. Geiger - Manager LK Refinery	
Placid Refining Co	1940 La Hwy 1 North	Chris Wilson	(225) 386 7458
9165	Port Allen, LA 70767	Daniel R. Robinson - President	(225) 387 0278
		Keith Passman - GM	
Equilon Enterprises LLC	PO Box 10	Brett Woltjen - General Manager	(504) 465 7222
9170	Norco, LA 70079-0630	Joe Gilbert - Engineering Manager	
		Dai V. Nguyen - Production Manager	
Valero Refining Co	PO Box 537	Robert L. Smith - Ref. Oper. Manager	(985) 764 5839
9144	Norco, LA 70079	Ralph Phillip - VP & General Manager	(985) 764 8611
		James Holsapple - Oil Mov. Manager	
Valero Refining Co	1615 E. Judge Perez	Tim Andrews	(504) 278 5245
9161	Chalmette, LA 70043	Jack E. Merrill - VP & General Manager	

Table 9Louisiana Operating Refinery Physical Locations

Company Name	Physical Location
Alon Refining Krotz Springs Inc	356 S. Levee Rd.
	Krotz Springs, LA 70750
Calcasieu Refining Co	4359 W. Tank Farm Rd.
Ĵ	Lake Charles, LA 70605
Calumet Lubricants Co LP	1756 Old Hwy. 7
	Cotton Valley, LA 71018
Calumet Lubricants Co LP	10234 Hwy. 157
	Princeton, LA 71067
Calumet Shreveport LLC	3333 Midway St.
	Shreveport, LA 71109
Chalmette Refining LLC	500 W. St. Bernard Hwy.
	Chalmette, LA 70044
Citere Detroloure Com	4401 Hwy. 108
Citgo Petroleum Corp	Sulphur, LA 70665
Excel Paralubes	2800 Old Spanish Trail
	Westlake, LA 70669
	4045 Scenic Hwy.
ExxonMobil Refining and Supply Co	Baton Rouge, LA 70805
	4663 West Airline Hwy.
Marathon Petroleum Co LLC	Garyville, LA 70051
	La. 44 & 70
Equilion Enterprises LLC	Convent, LA 70723
Equilion Enterprises LLC	15536 River Rd.
	Norco, LA 70079
Phillips 66	15551 Hwy. 23 South
	Belle Chase, LA 70037
Phillips 66	2200 Old Spanish Trail Rd.
	Westlake, LA 70669
Placid Refining Co	1940 La. 1 North.
-	Port Allen, LA 70767
Valero Energy Corp	14902 River Rd.
	Norco, LA 70079
Valero Refining Co	2500 E. St. Bernard
Valero Refining Co	Meraux 70075

Source: DNR Database - Refiner's Monthly Report, R-3 Report

Table 10Louisiana Operating Refinery Not Surveyed by DNR

Company Name	Physical Location	Capacity (bcd)	Process	Product	FAC/Conservation Code & Location
Excel Paralubes ¹	2800 Old Spanish Trail Westlake, LA 70669 (337) 497-4900	42,000 ²	Catalytic hydrocracking	Lubes	EXC / N/A ³ Westlake
Equilon Enterprises LLC ¹ St. Rose	15536 River Road Norco, LA 70079 (504) 465-7342	Part of the Norco Manufacturing Complex	Part of the Norco Manufacturing Complex	Ethylene, propylene and butadiene	SCN / 9170 Norco

streams.

²Source: Energy Information Administration, "Refinery Capacity Report 2015"

³ N/A Not Available

Excel Paralubes

It started as a lube hydrocracker facility a 50-50 joint venture between Conoco and Pennzoil (in 2003-04 Pennzoil sold its share to Flint Hills Resources) in 1994 located in Westlake, Louisiana. Later the lube plant was upgraded to be a refinery with the addition of 40,000 bpd atmospheric distillation capacity, 60,000 barrels per day (bpd) vacuum distillation capacity and 34,000 bpd catalytic reforming capacity. The lubes plant's main units are a 32,000 bpd hydrocracker and a 20,000 bpd Isodewaxing unit. The lubes plant also includes two sulfur-recovery units. Excel Paralubes sits adjacent to a 260,000 bpd refinery owned by Phillips 66. This refinery provides Vacuum Gas Oil (VGO) to Excel Paralubes vacuum distillation tower, where 15,000 bpd of lighter distillates are removed and returned to the Phillips 66 refinery. Recent survey by EIA says its catalytic hydrocracking has 42,000 bpd capacity.

Equilon Chemical LP

The Equilon Chemical LP owns the plant which produces ethylene and butadiene using a variety of feedstock including crude oil. Technically this a chemical plant but is considerate as refinery by the Louisiana Office of Conservation, but EIA and O&G Journal consider it as part of the Norco Manufacturing Complex.

Table 11Louisiana Non-Operating Refinery Name History (1980-2020)

Refinery Name	Dates	FAC/Conservation Code & Location	Refinery Name	Dates	FAC/Conservation Code & Location
Temco Liquids	1991-93	SNR / 9178	Shepard Oil Co	1980-82	SHP/ 9172
Sooner Refining Co	1980-82	Bayou Black			Jennings
Ida Gasoline	1981-92	IGB / 9152	Evangeline Refining Co	1980-92	EVN / 9135
		Belcher			Jennings
Tina Resources Inc	1993-96	MLL / 9158	Pelican Refinery	2004-	LKC / 9102
Cameron Oil Refining Co Inc	1992-92	Cameron	American Int'l Refining Inc	1997-04	Lake Charles
Cameron Resources	1990-91		Gold Line Refining Ltd	1992-97	
Cameron Resources	1990-91		American Int'l Refining Inc	1989-91	
Mallard Resources Inc	1980-89		Lake Charles Refining Co	1980-88	
			Aweco	1979-79	
Lazarus Energy Holdings LLC	2006-	CNL / 9120			
Canal Refining Co	1980-06	Church Pt.	Lisbon Refinery J.V LLC	1998-07	CLB / 9125
			Padre Refining Co	1997-98	Lisbon
Crystal Refining Inc	1989-91	CAN / 9171	Arcadia Refining & Mktg. Co	1995-96	
Conoco Inc	1980-89	Crowley	Dubach Gas Co	1992-94	
Continental Oil Co	1979		Claiborne Gasoline Co	1980-91	
Laidlaw Environmental Systems	1992-92	TSR / 9150	Lazarus Energy Holdings LLC	2006-	SLP / 9173
GSX Recovery Systems	1983-91	Crowley	Gold Line Refining Co Ltd	1994-98	Mermenteau
GSA Recovery Systems	1903-91	Crowley	CAS Refining	1994-98	Mermenteau
Quantum Fuel & Refining	1998-	LOR / 9164	CAS Reining Celeron Oil and Gas Co	1991-93	
U.S. Refining Inc	1994-98	Egan	Slapco	1980-82	
Britt Processing & Refining Co	1992-93	Egan	South Louisiana Production Co	1980-82	
	1992-93			1979	
OGC Corp			Potroloum Fuel & Terminal Co	1002.02	MTB / 0460
Louisiana Oil Refining Co of Egan	1987-87		Petroleum Fuel & Terminal Co	1992-03	MTR / 9160
Deview Chefe Oil O	1000.00		Clark Oil and Refining Corp	1983-91	Mt. Airy
Bayou State Oil Corp	1980-06	BYS / 9114	Mt. Airy Refining	1980-82	
		Hosston			
			St. James Co LLC	1998-03	TXS / 9157
			Texas NAPCO Inc	1983-98	St. James
			La Jet Pet Co.	1980-82	

Source: DNR Database - Refiner Information and TAD Refinery Survey

Table 11 (Continued)Louisiana Non-Operating Refinery Name History (1980-2020)

Refinery Name	Dates	FAC/Conservation Code & Location	Refinery Name	Dates	FAC/Conservation
McTan Refining Corp	1983-96	BRN / 9162	Sabine Resources Group	1990-92	PRT / 9166
LaJet Pet Co	1981-83	St. James	Port Petroleum Inc	1985-89	Stonewall
Bruin Refining Co	1980-81		Morgan Prod Inc.	1980-85	
			Schulze Processing Inc	1981-82	SCH / 9169
					Talla Bena
			Gulf Oil Co USA	1981-81	GLF / 9149
			Gulf Oil Corp	1980-80	Venice

Source: DNR Database - Refiner Information and TAD Refinery Survey

Pelican Refinery - Lake Charles

The Lake Charles refinery is located on 4343 Old Town Road. The 87-acre Lake Charles refinery is best accessed by barge via the Calcasieu River. Formally known as American International Refinery, Inc. which sold the Lake Charles refinery and all associated real and personal property to Pelican Refining Company L.L.C. for \$9 million in cash, on December 9, 2004. In 2006 the Pelican Refinery Company LLC commences production and equipped with an atmospheric distillation unit, a vacuum distillation unit, a Pre-Flash Drum and an asphalt terminal. It was run mainly as an asphalt plant and sold some of its byproducts to other refiners for further processing. By 2011, the Lake Charles refinery's production was down to zero.

Table 12Louisiana Non-Operating Refinery Mailing Address and Contact Information

Company Name	Mailing Address	Contacts	Telephone	
Lazarus Energy Holdings LLC	801 Travis St., Ste. 1200	Mr. Jonathan Carroll	(712) 950 0500	
	Houston, TX 77002		(713) 850 0500	
Pelican Refinery Co.	3355 West Alabama, Suite 1020	Mr. Don Nelson	(742) 077 7474	
9102	Houston, TX 77098	MI. DON NEISON	(713) 877 7474	
Quantum Fuel & Refining	PO Box 136	Mr. Mike McQueen	(712) 077 6109	
	Newton, TX 75966		(713) 977 6108	

Source: DNR Database - Refiner's Monthly Report, R-3 Report and TAD Refinery Survey

Table 13Louisiana Non-Operating Refinery Location and Status Information

Name	Physical Location	Last Known Operating Capacity	Date Last Operated	Status
Pelican Refining Co.	4646 La 3059 (Old Town Rd)	35,000	2003	Planning to upgrade
9102	Lake Charles, LA 70615			
Bayou State Oil Corp	US 71 N. @ La. 2 West	3,000	Feb. 1987	Dismantled.
9114	Hosston, LA 71043	3,000	1 eb. 1907	
Lazarus Energy Co	1901 E. Ebey St.	30.000 2003		Planning to start up.
9120	Church Point, LA 70525	30,000	2003	
Lazarus Energy Co	11499 Plant Rd	23,000	Feb. 1998	Planning to start up.
9173	Jennings, LA 70546	23,000	Feb. 1996	
Lisbon Refinery J.V. LLC	La. 2	12,500	Jan. 1996	Dismantled.
9125	Lisbon, LA 71040	12,500	Jan. 1990	
Ergon St. James Co LLC	La.18 St. James	20,000	Aug. 1983	Dismantled.
Tina Resources Inc	La. 14 Lake Arthur	7,400	Feb. 1986	Dismantled.
Quantum Fuel & Refining	101 Old Ferry Rd. Egan	10,000	Sep. 1987	Planning to start up.

Source: DNR Database - Refiner's Monthly Report, R-3 Report and TAD Refinery Survey

Louisiana Refineries Motor Fuels Production

Motor fuels are the sum of diesel, jet fuel and motor gasoline. They are major components of the total output slate from the refineries as shown on Table 5 (pg. 13). Motor gasoline is 40.2%, jet fuel is 7.0% and diesel fuel is 23.6% of the total Louisiana refineries product slate output. Motor gasoline: 2020 production decreased 20.9% as compared to 2019 production. Jet fuel: 2020 production decreased 4% as compared to 2019 production. Diesel fuel: 2020 production decreased 13.7% as compared to 2019 producion.

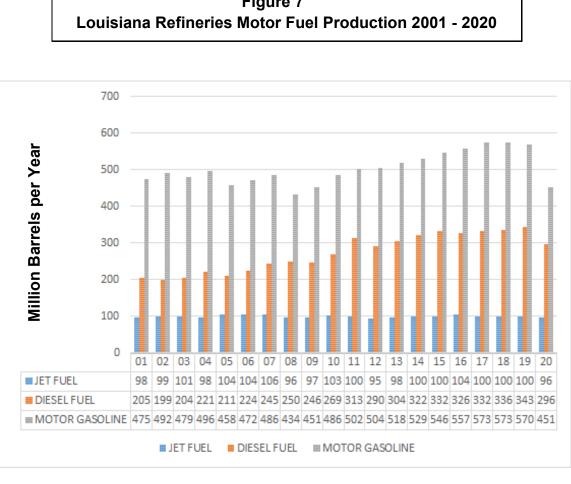
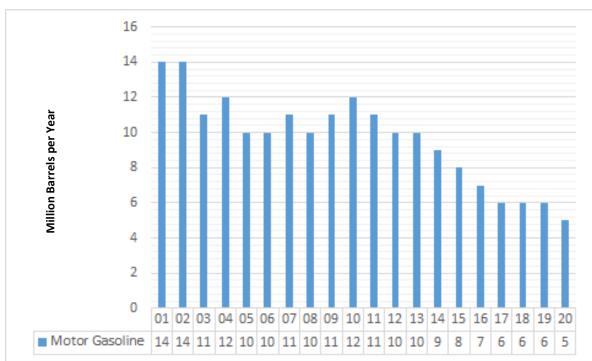


Figure 7

Source: DNR SONRIS, Refiner's Monthly Report (R-3 Report)

Figure 7 showed Louisiana an average production with negligible growth in motor gasoline and a slight decline in diesel fuel over the past five years; while the jet fuel showed an almost stable production level for the same time period, mainly due to the decreased production in 2020. Figure 8 showed historical motor gasoline production volumes from natural gas plants, and Figure 9 showed the amount of motor gasoline consumed in Louisiana versus volume produced in Louisiana gas plants and refineries.

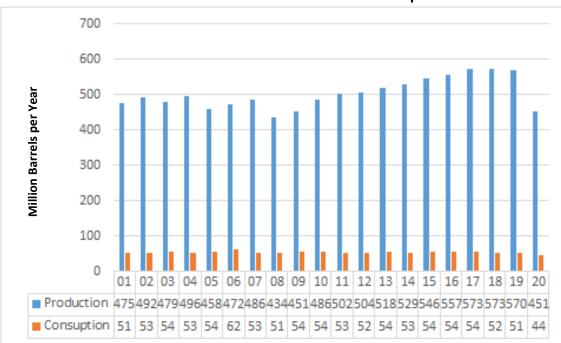




Louisiana Gas Plants Motor Gasoline Production 2001 - 2020

Source: DNR SONRIS, Gasoline or Cycling Plant Monthly Report (R-6 Report)

Figure 9



Louisiana Motor Gasoline Production Vs Consumption 2001 - 2020

Source: Production - DNR, SONRIS, Consumption - EIA, SEDS

Glossary

Asphalt - A dark-brown to black cement-like material containing bitumen as the predominant constituents, obtained by petroleum processing. The definition includes crude asphalt as well as the following finished products: cements, fluxes, the asphalt content of emulsions (exclusive of water), and petroleum distillates blended with asphalt to make cutback asphalts. The conversion factor f or asphalt is 5.5 barrels of 42 U.S gallons per short ton.

ASTM – It is the acronym for the American Society for Testingand Materials.

Barrels per calendar day – It is the amount of input that a distillation facility can process under usual operating conditions. The amount is expressed in terms of capacity during a 24-hour period and reduces the maximum processing capability of all units at the facility under continuous operation (see Barrels per Stream Day) to account for the following limitations that may delay, interrupt, or slow down production:

The capability of downstream facilities to absorb the output of crude oil processing facilities of a given refinery. No reduction is made when a planned distribution of intermediate streams, through other than downstream facilities, is part of a refinery's normal operation;

The types and grades of inputs to be processed;

The types and grades of products expected to be manufactured;

The environmental constraints associated with refinery operations;

The reduction of capacity for scheduled downtime due to such conditions as routine inspection, maintenance, repairs, and turnaround; and

The reduction of capacity for unscheduled downtime due to such conditions as mechanical problems, repairs, and slowdowns

Barrels per stream day – It is maximum number of barrels of input that a distillation facility can process within a 24-hour period when running at full capacity under optimal crude oil and product slate conditions with no allowance for downtime.

Butane - A normally gaseous straight chain or branch chain hydrocarbon, (C4H10), it is extracted from natural gas or refined gas streams. It includes isobutene and normal butane and is covered by ASTM Specification D1835 and Gas Processors Association Specifications for commercial butane

Isobutene - A normally gaseous branch chain hydrocarbon, (C4H₁₀), it is a colorless paraffinic gas that boils at a temperature 10.9 degrees F. It is extracted from natural gas or refinery gas streams.

Normal Butane - A normally gaseous straight ·chain hydrocarbon, (C4H10), it is a colorless paraffinic gas that boils at a temperature of 31 1degrees F. It is extracted fromnatural gas or refinery gas streams.

Catalytic Cracking – It is the refining process of breaking down the larger, heavier, and more complex hydrocarbon molecules into simpler and lighter molecules. Catalytic cracking is accomplished by the use of a catalytic agent and is an effective process for increasing the yield of gasoline from crude oil

Catalytic Hydrocracking – It is refining process for converting middle boiling or residual material to high-octane gasoline, reformer charge stock, jet fuel and/or high grade fuel oil. Hydrocracking is an efficient, relatively low temperature process using hydrogen and a catalyst.

Catalytic Hydrotreating – It is process for treating petroleum fractions (e.g. distillate fuel oil and residual oil) and unfinished oils (e.g. naphtha, reformer feeds and heavy gas oils) in the presence of catalysts and substantial quantities of hydrogen to upgrade their quality.

Charge capacity - The input (feed) capacity of the refinery processing facilities.

Ethane - A normally gaseous straight-chain hydrocarbon,(C₂H₆). It is a colorless paraffinic gas that boils at a temperature of -127.48 degrees F. It is extracted from natural gas and refinery gas streams.

Ethylene – It is a small hydrocarbon gas, (C₂H₄), recovered from refinery processes or petrochemical processes

Idle capacity - The component of oper*able* capacity that is not in operation and not under active repair, but capable of being placed in operation within 30 days; and capacity not in operation, but under active repair that can be completed within 90 days.

Lubricating Oils - A substance used to reduce friction between bearing surfaces. Petroleum lubricants may be produced either from distillates or residues. Other substances may be added to impart or improve certain recurred properties "Lubricants" includes all grades of lubricating oils from spindle oil to cylinder oil and those used in greases.

Operable capacity - The amount of capacity that, at the beginning of the period, is in operation; not in operation and not under active repair, but capable of being placed in operation within 30 days; or not in operation, but under active repair that can be completed within 90 days. Operable capacity is the sum of the operating and idle capacity and is measured in barrels per calendar day or barrels per stream day. *Note: This survey uses the capacity at the end of the period*.

Operating capacity - The component of operable capacity that is in operation at the beginning of the period. *Note: This survey uses the capacity at the end of the period.*

Operating utilization rate - Represents the utilization of the atmospheric crude oil distillation units. The rate is calculated by dividing the gross input to these units by the operating refining capacity of the units.

Operating rate % - Throughput divided by 365 divided by operating capacity expressed as a percentage.

Operable rate % - Throughput divided by 365 divided by operable capacity expressed as a percentage.

Petroleum Products - Petroleum products are obtained from the processing of crude oil (including lease condensate), natural gas and other hydrocarbon compounds. Petroleum products include unfinished oils, liquefied petroleum gases, pentanes plus, aviation gasoline, motor gasoline, naphtha-type jet fuel, kerosene- type jet f uel, kerosene, distillate fuel oil, residual fuel oil, naphtha less than 400 F. end-point, other oils · over 400 F. end- point, special naphtha, lubricants, waxes, petroleum coke, asphalt, road oil, still gas, and miscellaneous products

Petroleum Refinery - An installation that manufacturers finished petroleum products from crude oil, unfinished oils, natural gas liquids, other hydrocarbons, and alcohol·

Thermal Cracking - It is a refining process inwhich heat and pressure are used to break down, rearrange or combine hydrocarbon molecules. Thermal cracking is used to increase the yield of gasoline obtainable from crude oil.

Throughput - Is the actual barrels of crude oil processed by the atmospheric stills for the survey time period.

Vacuum Distillation – Distillation under reduced pressure (less the atmospheric) which lowers the boiling temperature of the liquid-being distilled. This technique with its relatively low temperatures prevents cracking or decomposition of the charge stock

Wax - A solid or semi-solid material derived from petroleum distillates or residues by such treatments aschilling, precipitating with a solvent, or de-oiling. It is light-colored, more-or - less translucent crystalline mass, slightly greasy to the touch, consisting of a mixture of solid hydrocarbons in which the paraffin series predominates. Includes allmarketable wax whether crude scale or fully refined. The three wax grades included are:

Microcrystalline Wax - Wax extracted from certain petroleum residues having a finer and less apparent crystalline structure than paraffin wax. Crystalline-Fully Relined Wax - A light-colored paraffin wax. Crystalline-Other Wax - A paraffin wax.

